

REGISTER WITH BLUE CONNECT Your guide to online tools and resources

Dear Member,

This visual guide will help you register for *BlueConnectIVC.com*, your personalized member services website. It is the guide to the tools and information you need to manage your health plan and health care.

Blue Connect is personalized to you, to help you understand your own health care and treatment options. You can also find information about your coverage and claims. It's designed to make health care easier, giving you on-the-go access when, where and how you want it. Register today to set up your User ID and Password!



Guide topics

A How to register for Blue Connect

How to add additional Blue Cross and Blue Shield of North Carolina (Blue Cross NC) plans to your Blue Connect account

Note: This guide is for your reference only, and the examples provided in this document do not determine the benefits covered under your health plan.



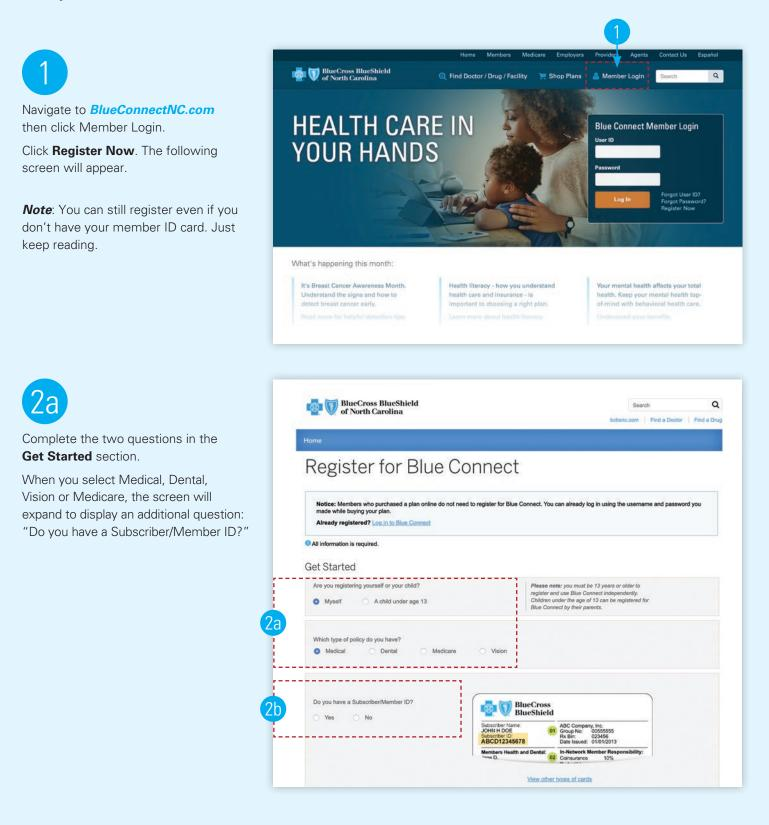
BlueCross BlueShield of North Carolina

Count on the name trusted for over 85 years



HOW TO REGISTER FOR Blue Connect

Have your Blue Cross NC member ID card on hand and follow the instructions below.





If you click "Yes," you will see the screen at right with additional fields for you to complete and a sample ID card for the type of coverage you selected will display. Complete the fields and click the Continue button. (Skip to step 4 in this document if you answered "Yes.")	Do you have a Subscriber/Member ID? Image: Description of the subscriber/Member ID Image: Description of the subscription of	View Bit Classifie Bit Classifie Bit Classifie Bit Cla
2c	Continue Need Help? Call Web Support at 1-888-705-7050 or end O you have a Subscriber/Member ID?	Don't have your Subscriber/Member ID? We can help you register with Blue

If you click "No," you will see this screen. Click one of the options to receive a verification code by text message or voice call.

Do you have a Subscriber/Member ID?	Don't have your Subscriber/Member ID? We can help you register with Blue Connect using your phone.
🔿 Yes 💿 No	 An authorization code will be sent to you as a text message or phone call to the phone number you provide below.
How would you like to receive your code?	 Have your phone close by, the authorization code will expire in 10 minutes from the time of your request.
	You must be enrolled to receive an authorization code.
Text Message O Voice Call	If you just enrolled, it may take up to 48 hours for us to verify your enrollment.
	Please do not close or navigate away from this page during your registration.



2d

Additional fields display. Complete the fields and click **Get Code**.

You will receive a code via text or voice call. The code is a six-digit number and expires after 10 minutes.

Note: If the member is not on file or fully enrolled, this error message displays.

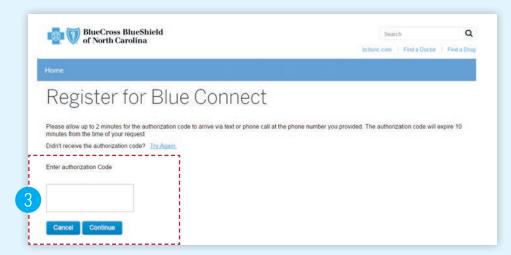
3

When you receive the code, enter it here, and then click **Continue**. The screen below displays.

Note: You have four attempts to correctly enter the code. The code expires after 10 minutes.

Mobile Number	s required.				
XXXX-XXX-XXXX					
Phone number mus with the registering					
Standard mess when receiving more information	age rates and data cl Blue Cross NC text r on.	arges from your car ressages. Check wit	rier may apply th your carrier for		
First Name					
Last Name					
	lumber (Last 4 Digits)				
***-**-XXXXX					
Registrant's Date	of Birth				
mm/dd/yyyy					
ZIP Code (First 5	Digits)				
12345					
ZIP code for the ma on file with BCBSN	lling address 2				

We apologize, we cannot verify your identity. You must be enrolled to receive a verification code. If you just enrolled, it may take up to 48 hours for us to verify your enrollment. Please re-enter your information, call technical support at 1-888-705-7050 or email us. 4012





4

Next, create a User ID and Password. You will use these to log in to the system.

- The **User ID** must be at least 6 characters with no spaces, and it can be a combination of numbers and letters.
- The **Password** must be at least 6 characters with no spaces, and it must include a number or symbol.

Create User ID		
User IDs must include at	ast six characters and no spaces.	
Create a password		
Creating a strong passwo	I helps protect your information. Passwords are case-sensitive and cannot be the same as the user ID.	
YES: • Use a minimum of symbol	x characters with at least one letter and one number or	
Mix numbers and le	ters with different cases	
NO: • Don't use the sam	e password from another account	
	l or common information (Examples: First or last ne or favorite sports team)	

5

Enter your Password a second time to confirm it.

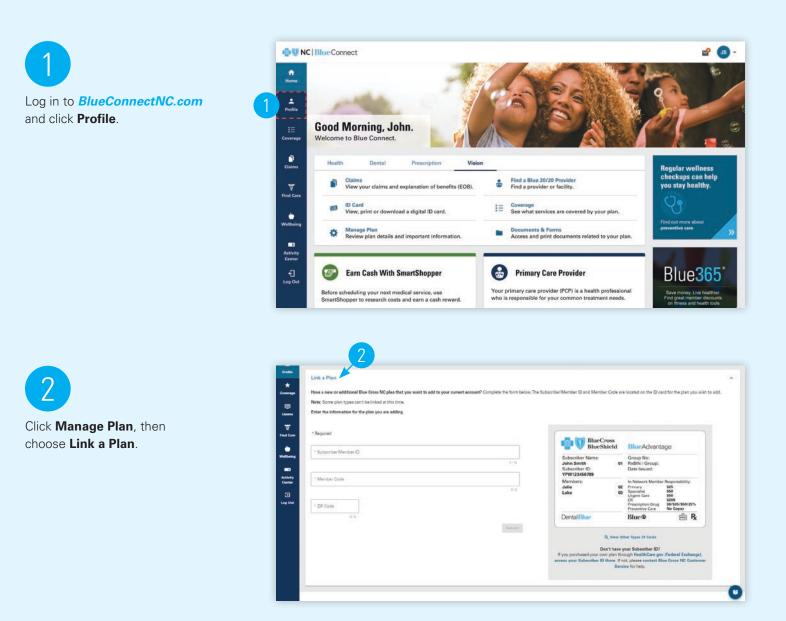
for Blue Connect" displays.

Select a security question or choose to create your own and create your answer. Image: Construction of choose to create your own and create your answer. Image: Construction of choose your answer. Image: Construction of you you your answer. Image: Construction of you your answer. </th <th>6</th> <th>Choose a Security Question Establish a security question and answer. We'll ask you this question if you need to reset your password online.</th>	6	Choose a Security Question Establish a security question and answer. We'll ask you this question if you need to reset your password online.
7 Enter your email address. 8 Select whether or not you want to receive promotional and marketing materials from Blue Cross NC. 0 0 0 0 0 0 0 0	choose to create your own	Choose ÷
8 Select whether or not you want to receive promotional and marketing materials from Blue Cross NC. Re-type your email address here to confirm Blue Cross NC will send you promotional materials to keep you up-to-date on products related to your health and financial security. We may also send you information about products and services for our third-party affiliates. No, III pass on these offers for now. By clicking OK, you agree to both the Blue Cross NC Privacy Policy and Usage Agreement. Re-type your email address here to confirm	7	From time to time, we'll send you information about your account using this email address.
8 Select whether or not you want to receive promotional and marketing materials from Blue Cross NC. 9 Yes, I want to receive promotional and marketing materials, and product offers for me and my family. 0 No, It pass on these offers for now. By clicking OK, you agree to both the Blue Cross NC Privacy Policy and Usage Agreement. Read the Blue Cross NC privacy policy.	Enter your email address.	Type your email address here
Beleet Whether of Not you want to receive promotional and marketing materials from Blue Cross NC. Yes, I want to receive promotional and marketing materials, and product offers for me and my family. No, I'll pass on these offers for now. By clicking OK, you agree to both the Blue Cross NC Privacy Policy and Usage Agreement. Read the Blue Cross NC privacy policy.	8	
materials from Blue Cross NC. By clicking OK, you agree to both the Blue Cross NC Privacy Policy and Usage Agreement. Read the Blue Cross NC privacy policy.		
Read the Blue Cross NC privacy policy.		
	9	
Click the OK button. A message saying, "Thank you for registering		

😰 🕅 NC

HOW TO ADD additional Blue Cross NC plans to your Blue Connect account

You can easily link additional Blue Cross NC plans to your existing Blue Connect account. Simply follow the steps below.





3

Provide the Subscriber Member ID for the plan you want to add to your Blue Connect account. There are two text boxes for you to enter the letters (e.g., YPP) and the numbers (e.g., 12345678) of the Subscriber ID.

Enter your member number for this plan (e.g., 01, 02, etc.). This is the number that appears next to your name on your member ID card. Then, click **Next**.



Enter the ZIP Code for the mailing address tied to that policy.



Once you have filled in this information, click **Submit**.



You'll now be able to access your Benefits, Claims and Account information for your linked plans on Blue Connect.

Contact us

If you need assistance to register for Blue Connect, please call Web Support at 1-888-705-7050 or visit *BlueCrossNC.com/Contact-Us* to email us.



Blue Cross and Blue Shield of North Carolina (Blue Cross NC) provides free aids to service people with disabilities as well as free language services for people whose primary language is not English. Please contact the Customer Service number on the back of your ID card for assistance.

Blue Cross and Blue Shield of North Carolina (Blue Cross NC) proporciona asistencia gratuita a las personas con discapacidades, así como servicios lingüísticos gratuitos para las personas cuyo idioma principal no es el inglés. Comuníquese con el número que aparece en el reverso de su tarjeta del seguro para obtener ayuda.

(B), SM Marks of the Blue Cross and Blue Shield Association. Blue Cross NC is an independent licensee of the Blue Cross and Blue Shield Association. U9201, 8/21



BlueCross BlueShield of North Carolina

7

BlueCrossNC.com

